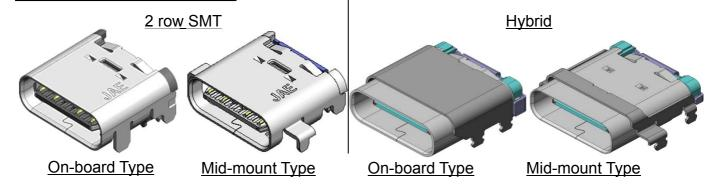




USB Type-C ™ Connector DX07 Series Receptacle

CONNECTOR
MB-0297-3
December 2015

RoHS Compliant



<<Outline>>

The DX07 Series connectors are compatible with the next-generation USB specification "USB Type-CTM" and are expected to become popular as a standard interface for various devices.

Note) USB Type-C™ is a trademark of USB Implementers Forum, Inc.

Features

- ■Compatible with Universal Serial Bus Type-C Specification Release 1.1
- ■Compatible with 10Gbps SuperSpeed communication. (USB 3.1 Gen 2)
- ■Compatible with USB Power Delivery.
- ■Reversible plug makes it possible to insert both ways.
- ■Superior EMI / EMC characteristics.
- ■Design for high mechanical strength.
- ■Lock structure with high durability.
- ■Contact mounting area is available in 2 types: space-saving 2 row SMT type, and hybrid type with superior solder mounting reworkability.
- ■Available in two mounting types: on-board and mid-mount.

Applicable Markets

Smartphones, tablets, PCs, high-definition camcorders, digital still cameras (single-lens reflex, compact), and others

General Specifications

■No. of Contacts: 24 pos.

■Contact Resistance: 40mΩmax.(initial)

■Dielectric Withstanding Voltage: 100Vrms / 1 minute

■Insulation Resistance: 100M Ω (initial)

■Rated Current:

Terminal No. A1, A4, A9, A12, B1, B4, B5,

B9, B12 are DC 1.25A (maximum),

Others are DC 0.25A

■Rated Voltage: 20Vrms

■Mating Cycles: 10,000 times

■Operating Temperature:

-30 Deg. C to 80 Deg. C

Materials and Finishes

	2 row SMT Type	Hybrid Type	
Components	Materials / Finishes		
Insulator 1, 2	Synthetic resin		
Contact A, B	Copper alloy / Contact area: palladium over Ni plating - Au flash plating over nickel alloy Terminal area: Au flash plating over nickel		
Shell	Stainless steel / Ni plating	Stainless steel / black Ni plating	
Mid Plate	Stainless steel / Ni plating		
Ground Plate	Stainless steel / Ni plating		
Rear Shield	Stainless steel / Ni plating		
Bracket	-	Stainless steel / Ni plating	

Note) Please refer to the product drawings for more details.

No. of Contacts: 24 pos.

Ordering Information

[Receptacle Side] DX07 S 0 24 J J 2 R1300

Series DX07: USB Type C

S: On-board, B: Mid-mount

Modification Code #1

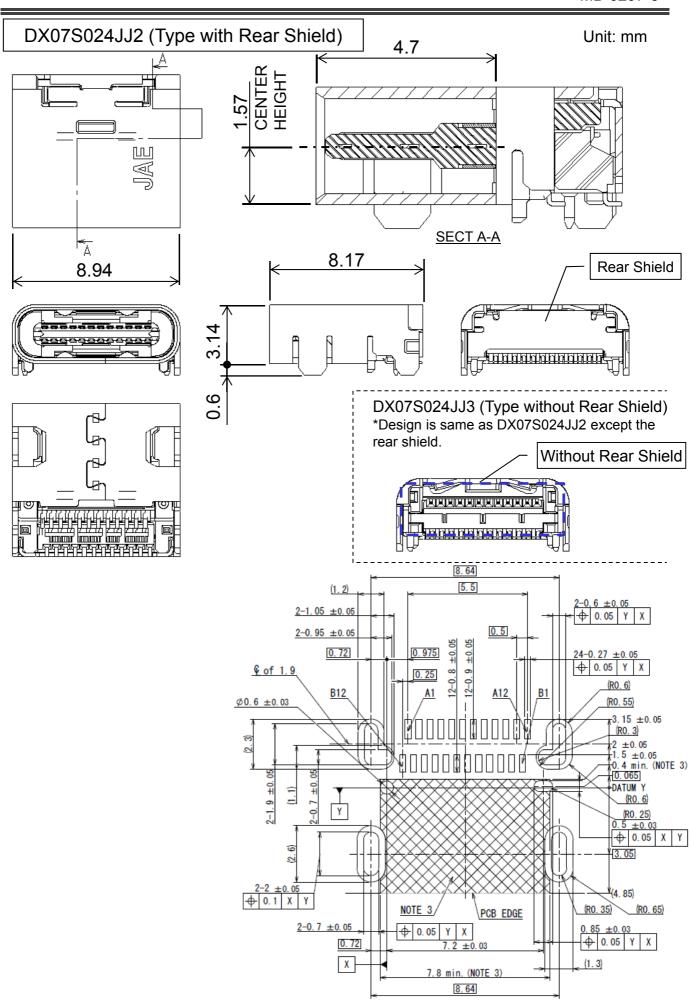
Modification Code #1

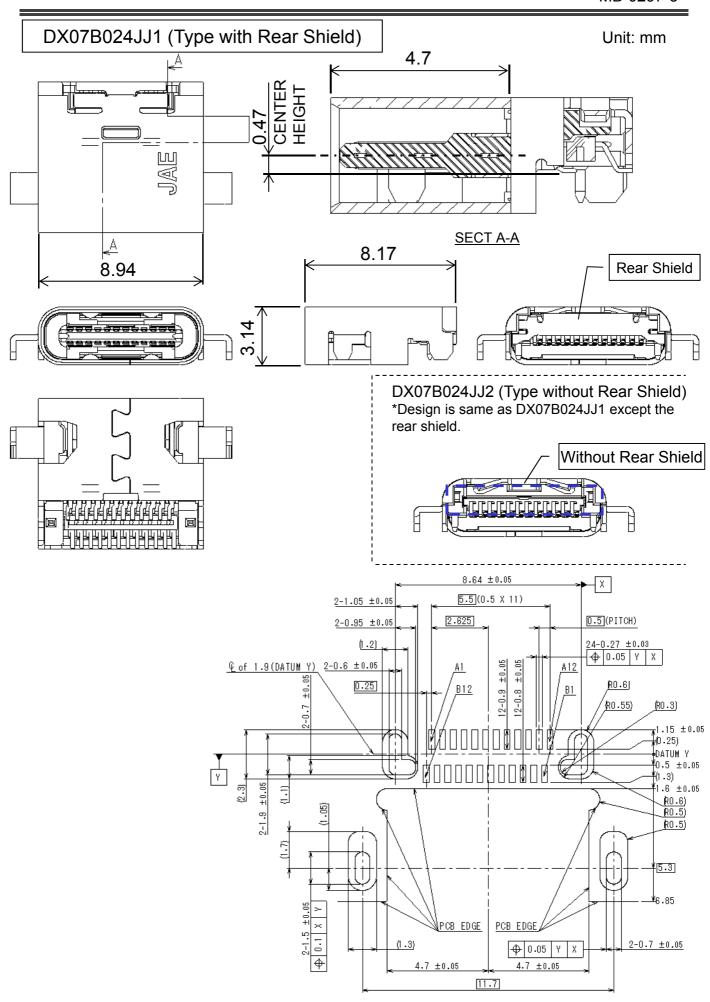
Board Connection Type (Shell area)
J: 2 row SMT

X: Hybrid (T/H & SMT)

SJ Mounting Part Number **Specifications** Note Drawing Type DX07S024JJ2 (Individual Connector) SJ115946 Rear Shield Yes DX07S024JJ2R1300 (Reeled Product) SJ115947 On-DX07S024JJ3 (Individual Connector) board SJ115994 Rear Shield No DX07S024JJ3R1300 (Reeled Product) SJ115995 JACS-30353 DX07B024JJ1 (Individual Connector) SJ115850 Rear Shield Yes DX07B024JJ1R1500 (Reeled Product) SJ115851 Mid mount DX07B024JJ2 (Individual Connector) SJ115996 Rear Shield No DX07B024JJ2R1500 (Reeled Product) SJ115997 DX07S024XJ1 (Individual Connector) SJ116123 On-Black Ni board DX07S024XJ1R1100 SJ116124 JACS-**Plating** 30361 DX07B024XJ1 (Individual Connector) SJ116121 Mid Shell mount DX07B024XJ1R1300 SJ116122

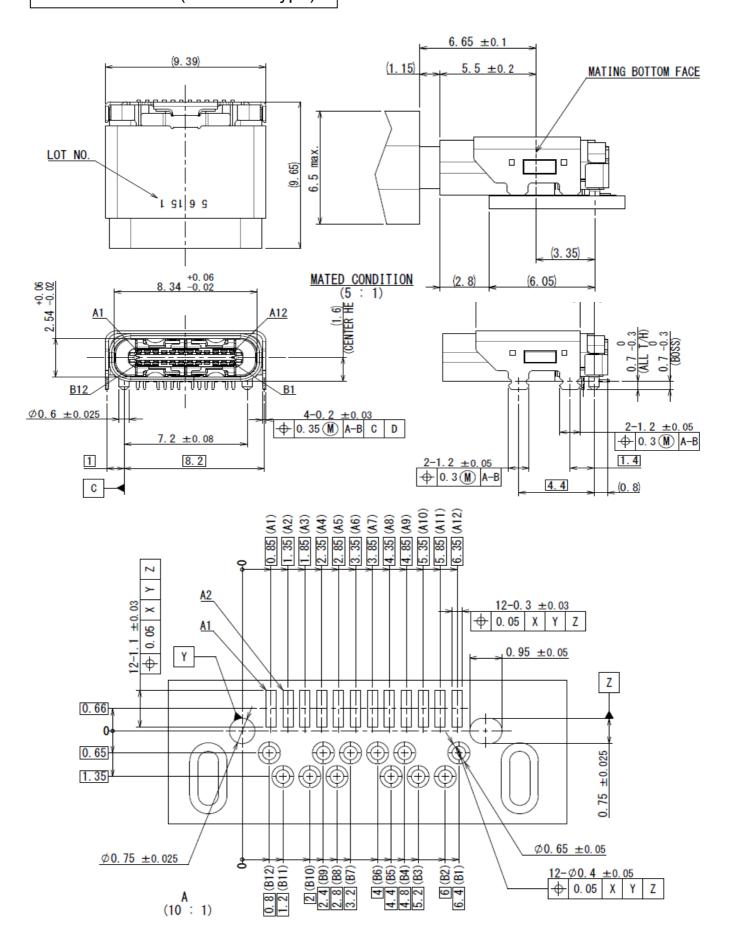
Note) Please order in reel units.





DX07S024XJ1 (On-board Type)

Unit: mm



DX07B024XJ1 (Mid-mount Type) Unit: mm 6.65 ± 0.1 (1.15) 5.5 ± 0.2 MATING BOTTOM FACE LOT NO. maх. 2 6. 1 91 9 9 (3.35)(2.1)(6.75)MATED CONDITION (5 : 1) +0.06 8.34 -0.02 φģ A12 Ŋ B12 В1 Ø0.6 ±0.025 4-0.2 ±0.05 → 0. 35 M A-B C D → 0.3 M A-B D 1. 2 8.4 ф 0.3 M A-B D 9.4 5. 1 (0.8)C (A11) 3. 85 (A7) 4. 35 (A8) 4. 85 (A9) 5.35 (A10) 1.35 (A2) 1.85 (A3) 2.35 (A4) 2.85 (A5) 3.35 (A6) 12-0.3 ±0.03 ⊕ 0.05 | X | Y | Z × 0.05 Υ 0.95 ± 0.05 φ Z 0.66 0. 55 025 $0.7 \pm 0.$ 1. 35 \emptyset 0.7 ±0.025 (R0. 5) $12-\phi 0.6 \pm 0.05$ 0.8 (B12) ¥ 1.2 (B11) ¥ 2.25 (89) ³ (88) ³ (87) 4.4 (86) 4.95 (84) 5.2 (83) (B2) (B1) 12-Ø0.4 ±0.05 (10 : 1) → 0.05 | X | Y | Z

Notice:

- 1. The values specified in this brochure are only for reference. The products and their specifications are subject to change without notice. Contact our sales staff for further information before considering or ordering any of our products. For purchase, a product specification must be agreed upon.
- 2. Users are requested to provide protection circuits and redundancy circuits to ensure safety of the equipment, and sufficiently review the suitability of JAE's products to the equipment.
- . The products presented in this brochure are designed for the uses recommended below.

We strongly suggest you contact our sales staff when considering use of any of the products in any other way than the recommended applications or for a specific use that requires an extremely high reliability.

- (1) Applications that require consultation:(i) Please contact us if you are considering use involving a quality assurance program that you specify or that is peculiar to the industry, such as:

Automotive electrical components, train control, telecommunications devices (mainline), traffic light control, electric power, combustion control, fire prevention or security systems, disaster prevention equipment, etc.

(ii) We may separately give you our support with a quality assurance program that

you specify, when you think of a use such as:

Aviation or space equipment, submarine repeaters, nuclear power control systems, medical equipment for life support, etc.

(2) Recommended applications include:

Computers, office appliances, telecommunications devices (terminals, mobile units), measuring equipment, audiovisual equipment, home electric appliances, factory automation equipment, etc

Japan Aviation Electronics Industry, Limited

Product Marketing Division

Aobadai Building, 3-1-19, Aobadai, Meguro-ku, Tokyo 153-8539

Phone: +81-3-3780-2882 FAX: +81-3-3780-2946

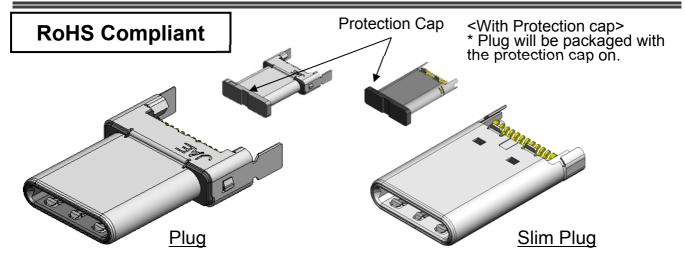
* The specifications in this brochure are subject to change without notice. Please contact JAE for information.





USB Type-C™ Connector DX07 Series Plug

CONNECTOR MB-0301-2 January 2016



<<Outline>>

The DX07 Series connectors are compatible with the next-generation USB specification "USB Type-CTM" and are expected to become popular as a standard interface for various devices.

Note) USB Type-C™ is a trademark of USB Implementers Forum, Inc.

Features

- ■Compatible with Universal Serial Bus Type-C Specification Release 1.1
- ■Compatible with 10Gbps SuperSpeed communication. (USB 3.1 Gen 2)
- ■Compatible with USB Power Delivery.
- ■Reversible plug makes it possible to insert both ways.
- ■Superior EMI / EMC characteristics.
- ■Design for high mechanical strength.
- ■Superior lock structure with high durability and clear click feeling during mating.
- ■Easy to insert with a smooth "R" on the tip of the mating area of the metal outer shell.

Applicable Markets

Smartphones, tablets, PCs, high-definition camcorders, digital still cameras (single-lens reflex, compact), and others

General Specifications

■No. of Contacts: 24 pos.

■Contact Resistance: 40mΩmax.(initial)

■Dielectric Withstanding Voltage: 100Vrms / 1 minute

■Insulation Resistance: 100M Ω (initial)

■Rated Current:

Terminal No. A1, A4, A9, A12, B1, B4, B5,

B9, B12 are DC 1.25A (maximum),

Others are DC 0.25A

■Rated Voltage: 20Vrms

■Mating Cycles: 10,000 times

■Operating Temperature:

-30 Deg. C to +80 Deg. C

Materials and Finishes

Component	Material / Finish	
Contact	Copper alloy / Contact area: palladium over nickel plating - Au flash plating over nickel alloy Terminal area: Au flash plating over nickel	
Ground Spring	Stainless steel / nickel plating	
Friction Lock	Stainless steel / nickel plating	
Shell	Stainless steel / nickel plating	
Insulator	Heat resistant resin / Black (Halogen-free)	
Inner Insulator	Heat resistant resin / Black (Halogen-free)	
Insulation Tape	Polyimide	
Protection Cap	Heat resistant resin / Black (Halogen-free)	

Note) Please refer to the product drawings for more details.

Ordering Information

P: Plug

Modification Code #0

No. of pcs. per reel

Modification Code #1

Plating Specification

J: Contact area: palladium over nickel

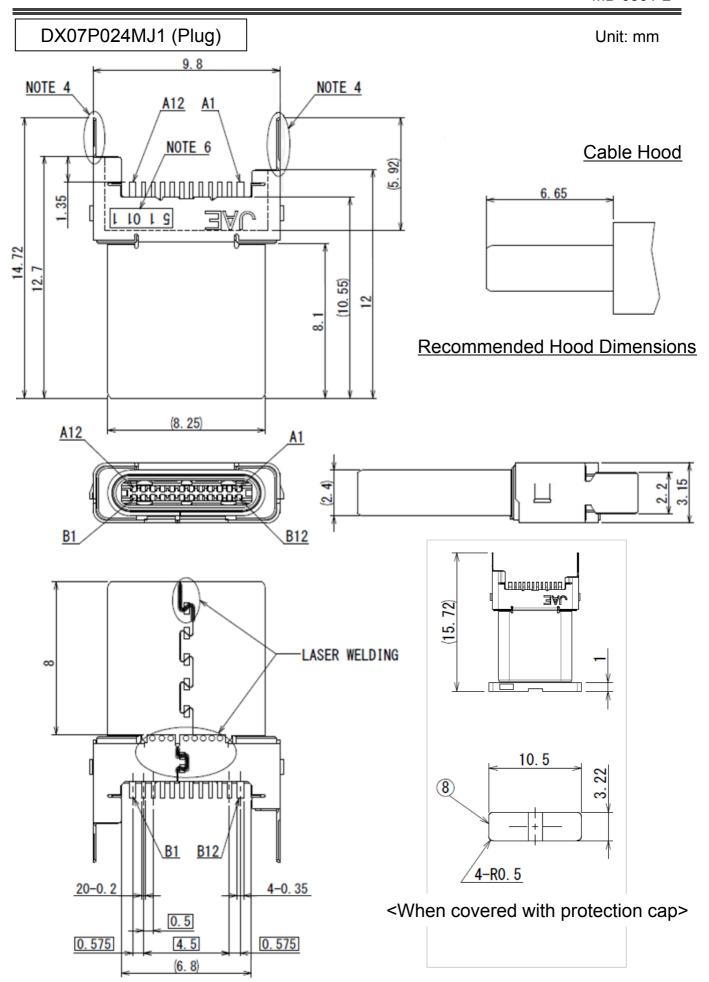
- Au flash plating over nickel alloy

Plug Type - M: Plug

A: Slim Plug

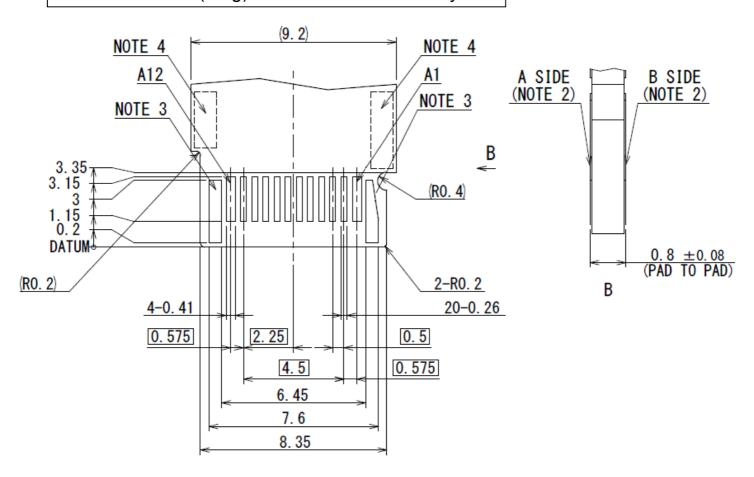
Plug	Part Number	SJ Drawing	Specifications	
Plug Slim Plug	DX07P024MJ1 (Individual Connector)	SJ115803		
	DX07P024MJ1R1500 (Reeled Product)	SJ115804	JACS-30353	
	DX07P024AJ1 (Individual Connector)	SJ116680	JACS-30353	
	DX07P024AJ1R1500 (Reeled Product)	SJ116681		

Note) Please order in reel units.



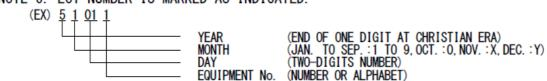
DX07P024MJ1 (Plug) Recommended PCB Layout

Unit: mm

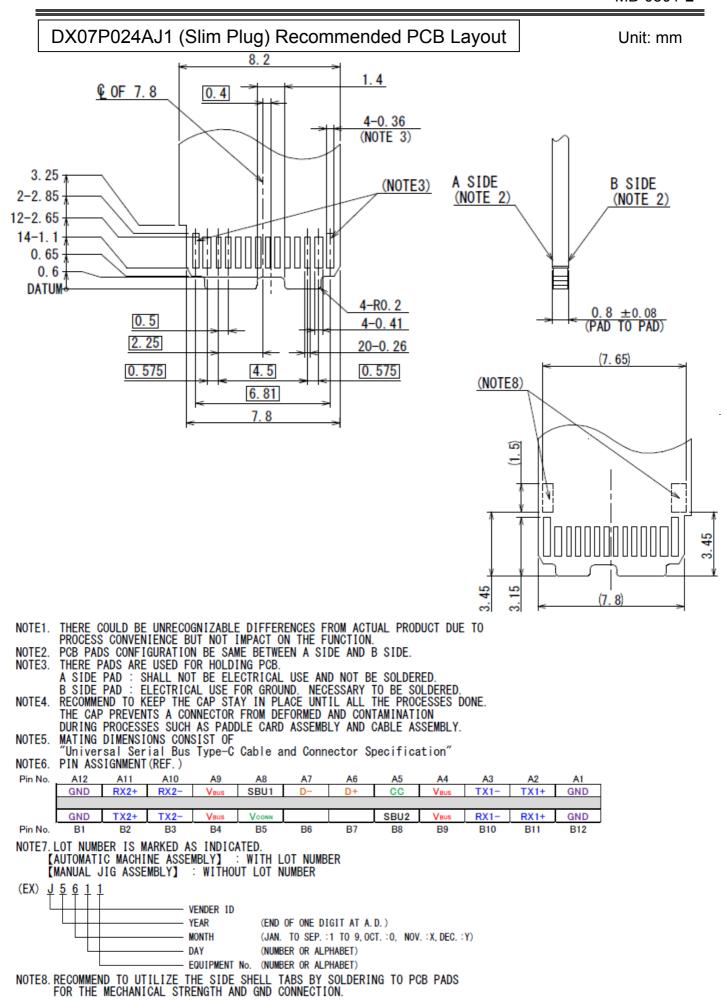


- NOTE 1. THERE COULD BE UNRECOGNIZABLE DIFFERENCES FROM ACTUAL PRODUCT DUE TO PROCESS CONVENIENCE BUT NOT IMPACT ON THE FUNCTION.
- PCB PADS CONFIGURATION BE SAME BETWEEN A SIDE AND B SIDE.
- NOTE 3. THERE PADS BE WHERE A CONNECTOR HOLDS PCB. SHALL NOT BE ELECTRICAL USE NOT SOLDERED.
- NOTE 4. RECOMMEND TO UTILIZE THE SIDE SHELL TABS BY SOLDERING TO PCB PADS FOR THE MECHANICAL STRENGTH.
- NOTE 5. RECOMMEND TO KEEP THE CAP STAY IN PLACE UNTIL ALL THE PROCESSES DONE. THE CAP PREVENTS A CONNECTOR FROM DEFORMED AND CONTAMINATION DURING PROCESSES SUCH AS PADDLE CARD ASSEMBLY AND CABLE ASSEMBLY.

 NOTE 6. LOT NUMBER IS MARKED AS INDICATED.



DX07P024AJ1 (Slim Plug) Unit: mm (8.19)(NOTE 7) (14) 3 (10.5)က 8 <When covered with protection cap> (8. 25) (NOTE5) 10.15 A۷ A12 <u>(3</u> B12 LASER WELDING **6**



Notice:

- 1. The values specified in this brochure are only for reference. The products and their specifications are subject to change without notice. Contact our sales staff for further information before considering or ordering any of our products. For purchase, a product specification must be agreed upon.
- 2. Users are requested to provide protection circuits and redundancy circuits to ensure safety of the equipment, and sufficiently review the suitability of JAE's products to the equipment.

3. The products presented in this brochure are designed for the uses recommended below. We strongly suggest you contact our sales staff when considering use of any of the products in any other way than the recommended applications or for a specific use that requires an extremely high reliability.

- (1) Applications that require consultation:(i) Please contact us if you are considering use involving a quality assurance program that you specify or that is peculiar to the industry, such as:

Automotive electrical components, train control, telecommunications devices (mainline), traffic light control, electric power, combustion control, fire prevention or security systems, disaster prevention equipment, etc.

(ii) We may separately give you our support with a quality assurance program that

you specify, when you think of a use such as:

Aviation or space equipment, submarine repeaters, nuclear power control systems, medical equipment for life support, etc.

(2) Recommended applications include:

Computers, office appliances, telecommunications devices (terminals, mobile units), measuring equipment, audiovisual equipment, home electric appliances, factory automation equipment, etc.

Japan Aviation Electronics Industry, Limited

Product Marketing Division

Aobadai Building, 3-1-19, Aobadai, Meguro-ku, Tokyo 153-8539

Phone: +81-3-3780-2882 FAX: +81-3-3780-2946

* The specifications in this brochure are subject to change without notice. Please contact JAE for information.